

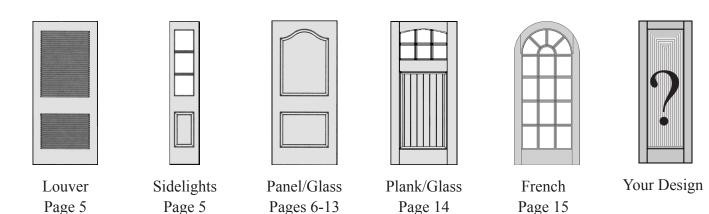
26301 Richmond Road, Bedford Hts, OH 44146-1488 (216) 292-6555 /; E-mail: info@bbwood.com

DOOR Selection Guide - 1A

See the following Sections for all of our door products

2. Decorative Entrance 3. Louver, Panel & Glass, 4. Flush, Masonite, MDF 5. Pockets, Screen/Combo, Mirrors, Accordian 6. Cafe Doors

Just imagine the possibilities!



Doors by B&B Wood Products are available in a wide variety of designs and species. The following pages show just a few of the many possible designs available. Use these designs as a starting point. Change a panel into glass. Rearrange the panels or just start from scratch.

Doors are available in hardwoods, softwoods and primed MDF. The next page details our wood specie offerings.

Doors are manufactured in one of three series: All 3 series are of the highest quality. All three series have engineered stiles and rails (veneered) to prevent the warping issues that are common in solid stile and rail wood doors. You can specify one of the three manufacturing types or allow us to choose for you based upon the specifications that you have provided.

- "AD" manufactured. Uses only veneered panels to eliminate panel movement caused by changes in humidity.
- "RV" manufactured. Uses solid raised panels which offer more panel options. Twenty minute (neutral pressure) fire doors are available. MDF is also available
- "**TS**" manufactured. MDF and wood doors. Unlimited possibilities including up to 90-minute fire doors; Wide range of MDF options, Raised Moulding and much more.

You may specify stile and rail dimensions, sticking preference, type of glass and thickness of panels. Door thickness ranges from 1-3/8" to 2-1/4". Doors may be furnished with safety glass, art glass or open for your own glass. Doors can be manufactured for interior or exterior use (certain restrictions apply). Door designations begin with a "CD" (Custom Door). If we STOCK that design you will find an "ND" number listed under the "CD" number. Stock doors may be limited to certain species and stile and panel configurations. For the best Fiberglass doors and wood Decorative Exterior doors please see section 2A. Please request our warranty guide or view it on www. bbwood.com to see what restrictions exist for your door size and application.

Species:

Choose from a wide selection of wood species. Further customize your door by selecting a double-sided door: one specie for one side of the door and another for the reverse side to match your room's décor.

Softwoods: Fir, Pine, Knotty Pine

Hardwoods: Alder, Knotty Alder, Ash, Birch, Cherry, Hickory, Mahogany (African),

Maple (Hard White), Poplar, Prime, Red Oak, Walnut and White Oak

MDF: Primed - options of stile and rail MDF (specify TS) or routed MDF door slabs (specify RV)

Finish:

Choose from unfinished, primed or pre-finished. Jambs, stops and selected trim profiles are available to match your pre-finished selection. Pre-finish stain colors can be viewed on www.bbwood.com

Glass Options: See www.bbwood.com for a complete selection.

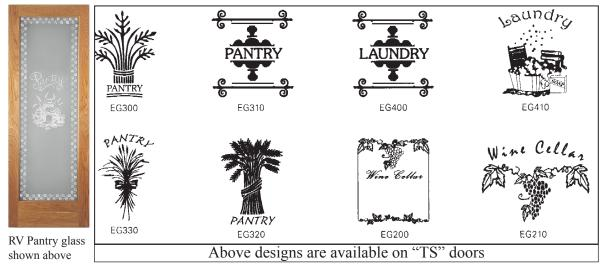
Custom glass choices have never been greater than they are today. Any panel door can include glass. A suffix of "-G" indicates all panels are glass. A suffix of "-#" indicates the number of lights of glass in the door. The following are a small representation of our glass type offerings.

- Clear: Standard fully transparent. Available in 1/8", 1/4" and Insulated.
- Bevel: A clear, tempered glass with a striking beveled edge.
- White Laminate or Satin: Use when an "obscure" or "frosted" look is required. White Laminate is a multifunctional safety glazing material manufactured by sandwiching a white film between two clear glass panels. Satin glass is similar to sandblasted glass.
- Glue Chip: A stylish frosted treatment that is fairly opaque.
- Rain: A vertical treatment resembling raindrops that is fairly opaque.
- Mirror: Available on both sides of your door or on one side with the reverse side as flat paneled.

Other designs: Mist, Grey, Bronze, Seedy Baroque, Evergreen, Bamboo, Sycamore, Reeded plus many more.

Etched Glass:

Glass panels on your custom doors may be etched with words, logos or graphics of your choice. See www. bbwood.com for a complete list of standard etchings. Custom etching is available.

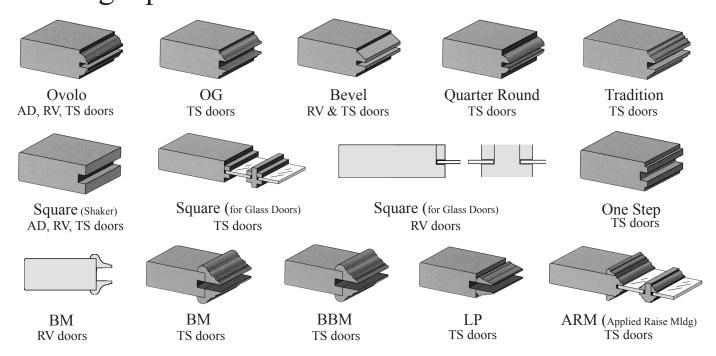




RV Office glass shown above


1A: www.bbwood.com: 800-362-9138

Sticking Options: Basic Sticking: Ovolo pattern. (Note: TS door's basic sticking is OG)



Panel Options:

"AD" doors use the "Scoop Design" and are 1-1/16" thick veneered panels. Flat panels are 1/2" thick (and use Qtr Round or Square sticking).



"RV" doors use the hip-raised design on their solid panels. Thickness can vary based on door design and wood specie. The standard thickness is 3/4" (9/16" on pine) with options of 1-1/8" or 1-3/8" thick. Flat panels are 1/4" thick for 1-3/8" thick doors and 1/4" or 5/8" thick on 1-3/4" doors. Primed wood doors use an 1-1/4" raised panel.

"TS" manufactured panels vary based on the sticking specified. The basic parameters are as follows. MDF and wood 1-3/8" thick doors have approximately 3/4" thick raised panels and 3/8" thick flat panels. MDF 1-3/4" thick doors have 7/8" thick raised panels (option of 1-1/8") and 1/2" thick flat panels. Wood 1-3/4" thick doors have 3/4" thick raised panels (square and one-step sticking have 1-7/16") and 5/8" thick flat panels.

Carved Panels:

"RV" Doors can be carved with words, logos and graphics. Each figure will be precisely created and milled using a Computer Numeric Control router, ensuring a crisp look for your design.







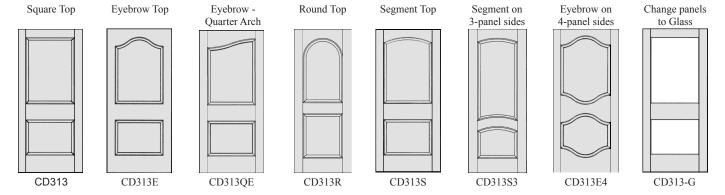




26301 Richmond Road, Bedford Hts, OH 44146-1488 (216) 292-6555 / E-mail: info@bbwood.com

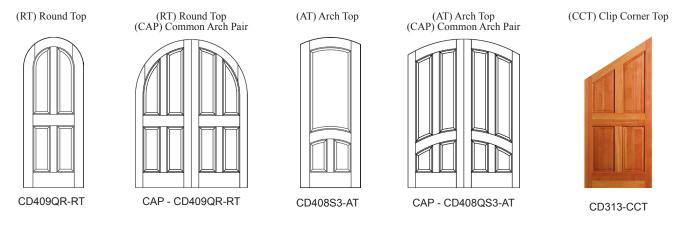
Door Selection Guide

Panel Options: Panels can be changed in many ways. Start with a square top panel. Change the panel to an Evebrow Segment or Round Top. Change all or some of the panels to glass. Eyebrow, Segment or Round Top. Change all or some of the panels to glass.



Door Head Options:

Square top doors can be manufactured with -RT: round tops (radius top), -AT: arch tops (segment top), -ET: Eyebrow top (not pictured) or -CCT: Clip Corner Top. CAP-Common Arch Pairs extend the radius of the panels across a pair of doors.



Dentil Ledge Options:



Dentil Ledges are available for many of our door designs. Ledges are shipped loose for job application. The number of dentil blocks included may vary with the width of the door. "TS" doors have an optional ledge as shown in the picture on the left. "RV" doors may be specified with a small or a large dentil ledge as pictured below and to the right.



"RV" ledges pictured above



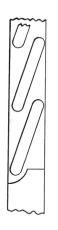
CD791S-6 with RV shelf

Sidelights

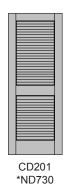


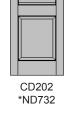
Louver Doors


Louver Configurations




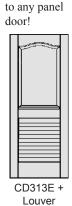
Louvers can add a touch of elegance to your opening. They also can provide for air circulation, for furnace rooms, laundry rooms and closets. Custom louver doors have slat louvers (pictured to the left) Standard slat size is 1-1/8". Slat size 2" can be quoted. Simulated (non-venting) louvers can be quoted upon request. We can also replace one or more panels in your door with louvers.











Add louvers

Slat

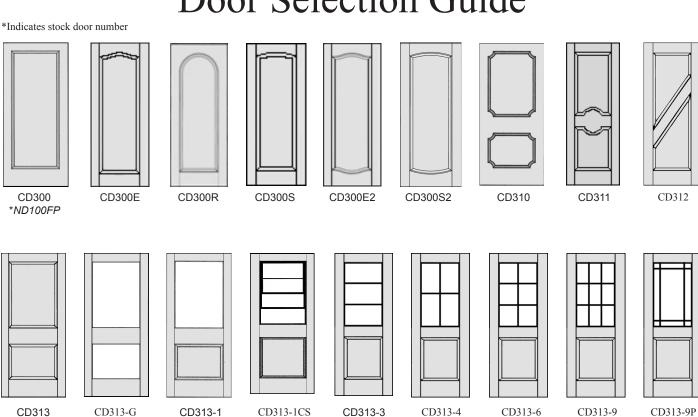


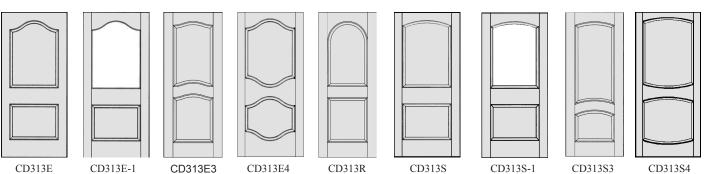
26301 Richmond Road, Bedford Hts, OH 44146-1488

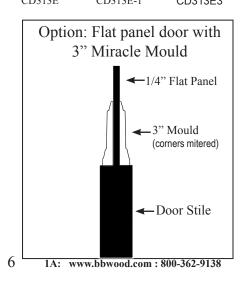
(216) 292-6555 / E-mail: info@bbwood.com

Door Selection Guide

*ND102FP







*ND575

screen/storm unit





*ND580

Speak-Easy and Grill



CD321-6

CD321-9

CD321E

CD321E5


CD321R

CD321S

B&B Wood Products inc.

26301 Richmond Road, Bedford Hts, OH 44146-1488 (216) 292-6555 / E-mail: sales@bbwood.com

Door Selection Guide



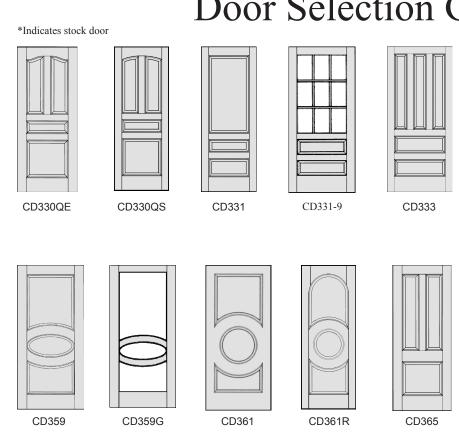
CD321S5

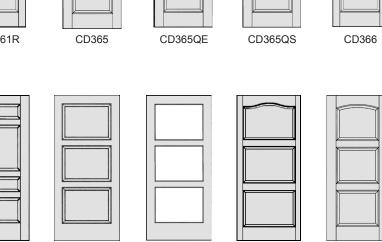


26301 Richmond Road, Bedford Hts, OH 44146-1488

(216) 292-6555 / E-mail: sales@bbwood.com

Door Selection Guide

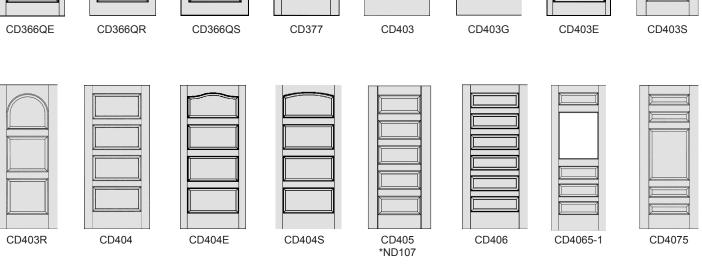




CD333QS

CD409QS in Knotty

Alder





CD411S

CD411-1

*ND567

CD411-9

*ND570


CD412

CD412QE

B&B Wood Products inc.

26301 Richmond Road, Bedford Hts, OH 44146-1488 (216) 292-6555 / E-mail: info@bbwood.com

Door Selection Guide



CD412QS5

CD412QS

CD412QE5




26301 Richmond Road, Bedford Hts, OH 44146-1488

(216) 292-6555 / E-mail: info@bbwood.com

Door Selection Guide







CD417QR



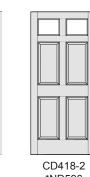
CD417QS



CD417R



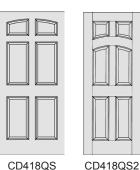
CD418 *ND108



*ND596



CD418QE



CD418QS



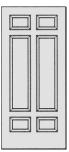
CD425 *ND112



CD419-4 *ND598



CD419E-4 *ND607



CD420



CD423 *ND109



CD423QE *198



CD423QR




CD423QS



26301 Richmond Road, Bedford Hts, OH 44146-1488 (216) 292-6555 / E-mail: info@bbwood.com

Door Selection Guide



*2662 *4662



26301 Richmond Road, Bedford Hts, OH 44146-1488

(216) 292-6555 / E-mail: info@bbwood.com

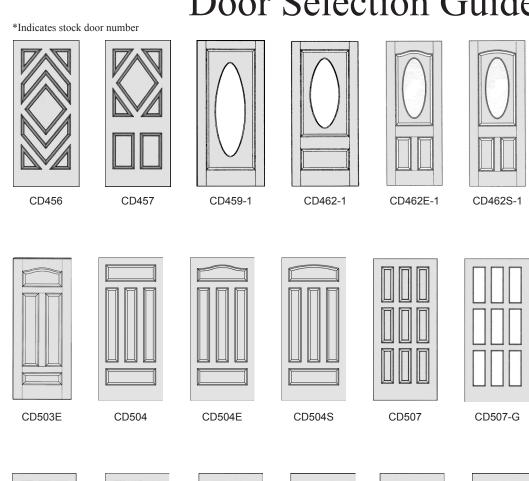
CD464-1

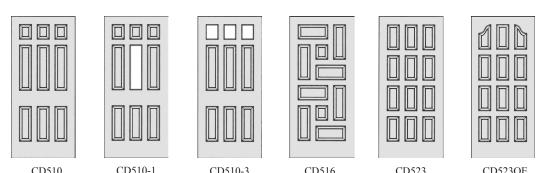
CD507QE

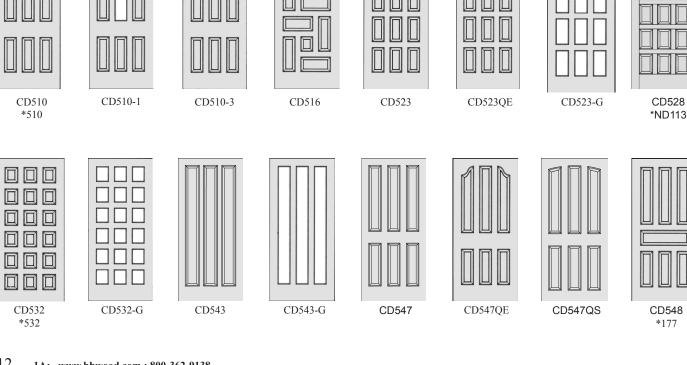
CD481-4 *ND600


CD509

Door Selection Guide







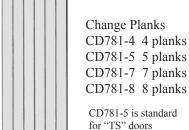



V-Groove / Beaded Doors






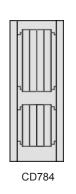
Beaded or V-Groove can be specified for any door. Beaded Panels are standard on our RV doors. V-Groove Panels are standard on our TS doors.








Beaded Panel

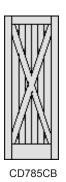















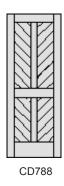
CD781-6





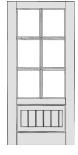


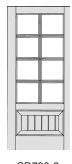


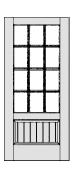







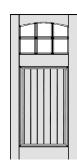


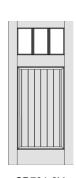














CD790-6

CD790-8

CD790-12

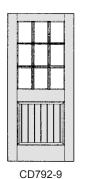
CD790S-12


CD791-6

CD791S-6

CD791-3V

CD791S-3V













Speak Easy available as panel, glass or both combined



Round: 3/4", 1-1/8", 1-5/8"




Pyramid: 1", 1-5/8"



Square: 1-1/8", 1-5/8"

CD781-AT with Clavos



800-362-9138: www.bbwood.com: 1A

15